# radel&hahn zrt



# COMPACT AIR HANDLING UNITS



# Compact air handling units



# What are main features of radel&hahn compact air handling units?

Radel&Hahn air handling units are compact, standardized serialproducts with airflow capacity of 1.000 - 6.000 m³/h. These air supply and air exhaust units consist of standard machine parts, which are tried and tested. The sizes of Radel&Hahn compact air handling units enable their easy installation in narrow places for example in technical centers or in rooms with suspended ceilings as well

# What are compact air handling units use for?

Compact air handling units are mainly used for air conditioning in hotels, in schools, in restaurants, in nursery schools, in offices, in sport centers, in conference centers, in shops, in workshops and in multifunctional buildings.

#### What makes these machines unique?

Our air conditioning units speak for themselves taking into consideration the high quality of Radel & Hahn equipments and the modular structure of our units. Since these units are produced serially in our factory, their price ranges are favorable and they can be delivered quickly from stock.

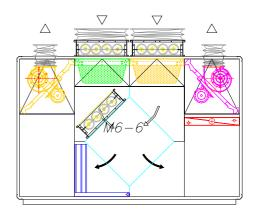
Radel&Hahn compact air handling unit-series can be transported disassembled in order they could be installed easily or the unit can be disassembled in the place of installation. Every machine component is of high efficiency, so they operate efficiently and economically. Thanks to the wide range of control units and components, we are can satisfy any customer request. Our customer reliable service is available to help, whenever it is needed.

Maximum performance: 6000 m<sup>3</sup>/h

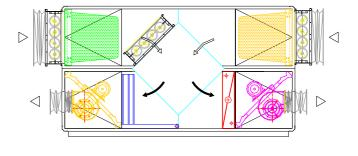
- ▶ High performance
- ► Short delivery time
- ► Favorable price level

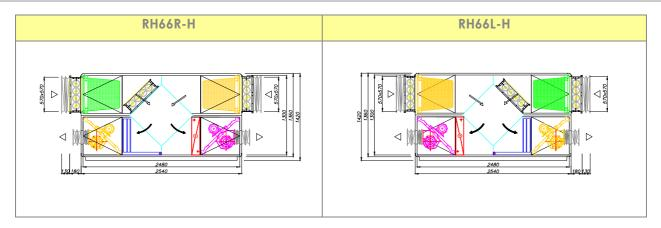
# Product range

Max. air volume  Supply/Exhaust  m³/h	Module	Order number
2000	M6-3	RH63R-V
2000	M6-3	RH63L-V
2800	M9-3	RH93R-V
2800	M9-3	RH93L-V
4000	M6-6	RH66R-V
4000	M6-6	RH66L-V
6000	M9-6	RH96R-V
6000	M9-6	RH96L-V



Max. air volume  Supply/Exhaust  m³/h	Module	Order number
2000	M6-3	RH63R-H
2000	M6-3	RH63L-H
4000	M6-6	RH66R-H
4000	M6-6	RH66L-H
6000	M9-6	RH96R-H
6000	M9-6	RH96L-H





Air suppl	y		
Fan:	V =	4.000	m³/h
ran.	dp(ext) =	300	Pa
Motor:	n =	1.500/ 1.000	U/min
(With thermal	P =	2,2/0,7	kW
overload	l =	5,3/2,6	A
relay	U =	3x400	V (50 Hz)
	ı		
Filter:	Bag filter;	Type: G4	
	Q(h) =	29,3	kW
Heater coil:	PWW =	65/50	°C
	dp(w) =	4,9	kPa
	m(w) =	0,47	kg/s

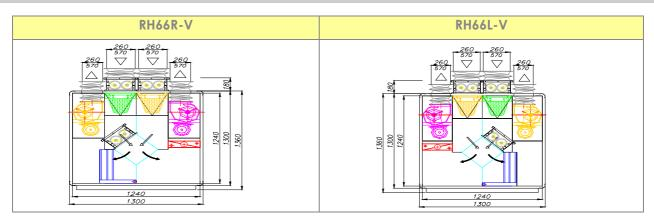
Air exhaust						
Fam.	V =	4.000	m³/h			
Fan:	dp(ext) =	250	Ра			
Motor:	n =	1.000	U/min			
With thermal overload	P =	2,2/0,7	kW			
protection	l =	5,3/2,6	А			
	U =	3x400	V (50 Hz)			
Filter:	Bag filter; Type: G4					

General spe	ecitications		
Sound performance Lw <sub>A</sub>	Outdoor air: Lw=	70	dB(A)
	Supply: Lw=	83	dB(A)
	Exhaust: Lw=	73	dB(A)
	Outlet air: Lw=	83	dB(A)
The weight of the machine	m =	370	kg
(Without accessories)			

Fans							
			Technical data				
			4.000 m <sup>3</sup> /h	3.000 m <sup>3</sup> /h	2.000 m <sup>3</sup> /h		
	SUPPLY						
dp <sub>total</sub>	Ра	>>	894	827	735		
dp <sub>ext</sub>	Ра		300	445	530		
	EXHAUST						
dp <sub>total</sub>	Ра	>>	775	727	635		
dp <sub>ext</sub>	Pa		250	390	460		

Heater coil						
			Tec	chnical data		
			4.000 m <sup>3</sup> /h	3.000 m <sup>3</sup> /h	2.000 m <sup>3</sup> /h	
Outlet air	°C	>>	1,0	2,5	4,0	
Inlet air	°C	»	22,0	22,0	22,0	
Capacity	kW		29,3	20,1	12,3	
Medium inlet temp.	°C	»	65	65	65	
Medium outlet temp.	°C	»	50	50	50	
Glycol content	%	>>	0	0	0	
Air volume flow	I/s		0,47	0,32	0,2	
dp <sub>water</sub>	kPa		4,9	2,45	1	
Tube rows	gew		3R	3R	3R	
Water circuits			11	11	11	
dp <sub>air</sub>	Pa		89	55	28	
Connections			1"	1"	1"	
*) Supply: -14°C/90% r.F.	) Supply: -14°C/90% r.F. and Exhaust: 22°C/40% r.F.					

Accessories	Art. Nr.			
Basic frame				
Flexible nozzle( 2 pieces)				
Magnehelic 0-250 Pa with holder				
Siphone				
Service switch KG 10 6p+2 HK (2 pieces)				
(The ordered accessories will be delivered separately	у)			



Air suppl	У		
Fan:	V =	2.000	m³/h
ran.	dp(ext) =	300	Ра
Motor:	n =	1.500/ 1.000	U/min
(With thermal	P =	1,5/0,37	kW
overload	l =	3,6/1,6	А
relay	U =	3x400	V (50 Hz)
Filter:	Bag filter;	Type: G4	
	Q(h) =	12,6	kW
Heater	PWW =	65/50	°C
coil:	dp(w) =	4,3	kPa
	m(w) =	0,22	kg/s

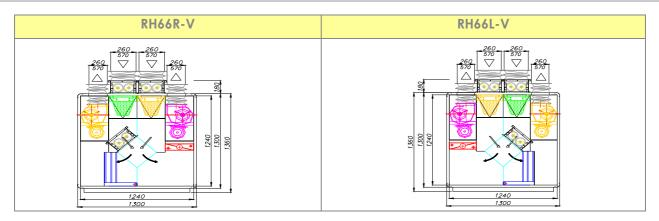
Air exhaust						
Fan:	V =	2.000	m³/h			
run.	dp(ext) =	250	Pa			
Motor:	n =	1.500/ 1000	U/min			
With thermal overload	P =	1,1/0,3	kW			
protection	=	3,0/1,5	А			
	U =	3x400	V (50 Hz)			
Filter:	Bag filter; Type: G4					

General specifications						
Sound performance Lw <sub>A</sub>	69	dB(A)				
	Supply: Lw=	81	dB(A)			
	Exhaust: Lw=	72	dB(A)			
	Outlet air: Lw=	80	dB(A)			
The weight of the machine	m =	220	kg			
(Without accessories)						

Fans							
		Technical data					
			2.000 m <sup>3</sup> /h	1.500 m <sup>3</sup> /h	1.000 m <sup>3</sup> /h		
SUPPLY							
dp <sub>total</sub>	Pa	»	801	749	813		
dp <sub>ext</sub>	Ра		300	470	620		
	EXHAUST						
dp <sub>total</sub>	Ра	»	662	649	663		
dp <sub>ext</sub>	Ра		250	380	500		

Heater coil						
			Technical data			
			2.000 m <sup>3</sup> /h	1.500 m <sup>3</sup> /h	1.000 m <sup>3</sup> /h	
Outlet air	°C	»	2,5	3,0	4,0	
Inlet air	°C	»	22,0	22,0	22,0	
Capacity	kW		13,5	9,8	6,3	
Medium inlet temp.	°C	»	65	65	65	
Medium outlet temp.	°C	>>	50	50	50	
Glycol content	%	>>	0	0	0	
Air volume flow	I/s		0,22	0,16	0,35	
dp <sub>water</sub>	kPa		4,3	5,4	1,2	
Tube rows	gew		3R	3R	3R	
Water circuits			7	7	7	
dp <sub>air</sub>	Pa		89	55	30	
Connections			3/4"	3/4"	3/4"	
*) Supply: -14°C/90% r.F	. and	Exl	naust: 22°C/	40% r.F.		

Accessories	Art. Nr.
Basic frame	
Flexible nozzle( 2 pieces)	
Magnehelic 0-250 Pa with holder	
Siphone	
Service switch KG 10 6p+2 HK (2 pieces)	
(The ordered accessories will be delivered separately	y)



Air suppl	У		
Fan:	V =	4.000	m³/h
ran.	dp(ext) =	300	Pa
Motor:	n =	1.500/ 1.000	U/min
(With thermal	P =	2,2/0,7	kW
overload	=	5,3/2,6	А
relay	U =	3x400	V (50 Hz)
Filter:	Bag filter;	Type: G4	
	Q(h) =	29,3	kW
Heater	PWW =	65/50	°C
coil:	dp(w) =	4,9	kPa
	m(w) =	0,47	kg/s

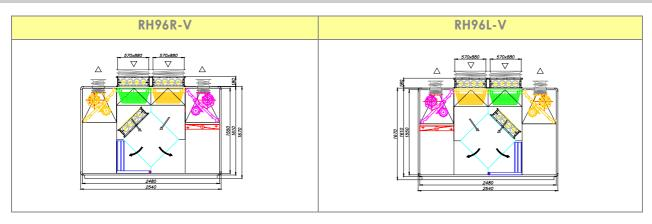
Air exha	Air exhaust						
Fan:	V =	4.000	m³/h				
ran:	dp(ext) =	250	Pa				
Motor:	n =	1.500/ 1000	U/min				
With thermal overload	P =	2,2/0,7	kW				
protection	l =	5,3/2,6	А				
	U =	3x400	V (50 Hz)				
Filter:	Bag filter; Type: G4						

General specifications						
Sound performance Lw <sub>A</sub>	Outdoor air: Lw=	70	dB(A)			
	Supply: Lw=	83	dB(A)			
	Exhaust: Lw=	73	dB(A)			
	Outlet air: Lw=	82	dB(A)			
The weight of the machine	m =	400	kg			
(Without accessories)						

Fans						
	Technical data					
			4.000 m <sup>3</sup> /h	3.000 m <sup>3</sup> /h	2.000 m <sup>3</sup> /h	
SUPPLY						
dp <sub>total</sub>	Ра	»	894	827	735	
dp <sub>ext</sub>	Ра		300	445	530	
EXHAUST						
dp <sub>total</sub>	Ра	»	775	727	637	
dp <sub>ext</sub>	Pa		250	390	460	

Heater coil						
			Technical data			
			4.000 m <sup>3</sup> /h	3.000 m <sup>3</sup> /h	2.000 m <sup>3</sup> /h	
Outlet air	°C	»	1,0	2,5	4,0	
Inlet air	°C	»	22,0	22,0	22,0	
Capacity	kW		29,3	20,1	12,3	
Medium inlet temp.	°C	»	65	65	65	
Medium outlet temp.	°C	>>	50	50	50	
Glycol content	%	»	0	0	0	
Air volume flow	I/s		0,47	0,32	0,20	
dp <sub>water</sub>	kPa		4,9	2,45	1,0	
Tube rows	gew		3R	3R	3R	
Water circuits			11	11	11	
dpair	Pa		89	55	28	
Connections			1"	1"	1"	
*) Supply: -14°C/90% r.F.						

Accessories Art. Nr.						
Basic frame						
Flexible nozzle( 2 pieces)						
Magnehelic 0-250 Pa with holder						
Siphone						
Service switch KG 10 6p+2 HK (2 pieces)						
(The ordered accessories will be delivered separately	y)					



Air suppl	У		
Fan:	V =	6.000	m³/h
ran.	dp(ext) =	300	Pa
Motor:	n =	1.500/ 1.000	U/min
(With thermal	P =	3,0/1,0	kW
overload	l =	7,2/3,7	А
relay	U =	3x400	V (50 Hz)
Filter:	Bag filter;	Type: G4	
	Q(h) =	41,3	kW
Heater	PWW =	65/50	°C
coil:	dp(w) =	4,7	kPa
	m(w) =	0,7	kg/s

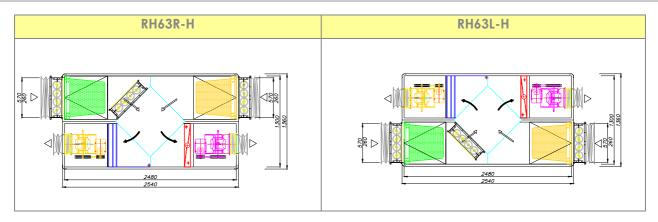
Air exhaust						
_	V =	6.000	m³/h			
Fan:	dp(ext) =	250	Pa			
			•			
Motor:	n =	1.500/ 1000	U/min			
With thermal overload	P =	3,0/1,0	kW			
protection	l =	7,2/3,7	А			
	U =	3x400	V (50 Hz)			
Filter:	Bag filter;	Type: G4				

General specifications						
Sound performance Lw <sub>A</sub>	Outdoor air: Lw=	71	dB(A)			
	Supply: Lw=	84	dB(A)			
	Exhaust: Lw=	73	dB(A)			
	Outlet air: Lw=	82	dB(A)			
The weight of the machine	m =	540	kg			
(Without accessories)						

Fans							
		Technical data					
			6.000 m <sup>3</sup> /h	4.500 m <sup>3</sup> /h	3.000 m <sup>3</sup> /h		
SUPPLY							
dp <sub>total</sub>	Pa	»	849	776	689		
dp <sub>ext</sub>	Pa		300	420	480		
EXHAUST							
dp <sub>total</sub>	Pa	»	738	782	599		
dp <sub>ext</sub>	Ра		250	365	410		

Heater coil					
		Technical data			
			4.000 m <sup>3</sup> /h	3.000 m <sup>3</sup> /h	2.000 m <sup>3</sup> /h
Outlet air	°C	>>	1,5	3,1	4,5
Inlet air	°C	»	22,0	22,0	22,0
Capacity	kW		43,1	29,7	18,7
Medium inlet temp.	°C	»	65	65	65
Medium outlet temp.	°C	»	50	50	50
Glycol content	%	»	0	0	0
Air volume flow	I/s		0,7	0,48	1,1
dp <sub>water</sub>	kPa		4,7	2,3	1,0
Tube rows	gew		3R	3R	3R
Water circuits			16	16	16
dp <sub>air</sub>	Pa		78	49	25
Connections			1 1/4"	1 1/4"	1 1/4"
*) Supply: -14°C/90% r.F. and Exhaust: 22°C/40% r.F.					

Accessories	Art. Nr.			
Basic frame				
Flexible nozzle( 2 pieces)				
Magnehelic 0-250 Pa with holder				
Siphone				
Service switch KG 10 6p+2 HK (2 pieces)				
(The ordered accessories will be delivered separately)				



Air supply						
Fan:	V =	2.000	m³/h			
ran.	dp(ext) =	300	Ра			
Motor:	n =	1.500/ 1.000	U/min			
(With thermal	P =	1,5/0,37	kW			
overload	I =	3,6/1,6	А			
relay	U =	3x400	V (50 Hz)			
Filter:	Filter: Bag filter; Type: G4					
	Q(h) =	12,9	kW			
Heater coil:	PWW =	65/50	°C			
	dp(w) =	2,9	kPa			
	m(w) =	0,21	kg/s			

Air exhaust						
_	V =	2.000	m³/h			
Fan:	dp(ext) =	250	Pa			
Motor: With thermal overload protection	n =	1.500/ 1000	U/min			
	P =	1,1/0,3	kW			
	l =	3,0/1,5	А			
	U =	3x400	V (50 Hz)			
Filter:	Bag filter; Type: G4					

General specifications						
Sound performance Lw <sub>A</sub>	Outdoor air: Lw=	69	dB(A)			
	Supply: Lw=	81	dB(A)			
	Exhaust: Lw=	72	dB(A)			
	Outlet air: Lw=	80	dB(A)			
The weight of the machine	m =	240	kg			
(Without accessories)						

Fans							
		Technical data					
			2.000 m <sup>3</sup> /h	1.500 m <sup>3</sup> /h	1.000 m <sup>3</sup> /h		
SUPPLY							
dp <sub>total</sub>	Pa	»	814	806	823		
dp <sub>ext</sub>	Pa		300	470	620		
EXHAUST							
dp <sub>total</sub>	Pa	»	709	701	712		
dp <sub>ext</sub>	Pa		250	400	530		

Heater coil					
		Technical data			
			2.000 m <sup>3</sup> /h	1.500 m <sup>3</sup> /h	1.000 m <sup>3</sup> /h
Outlet air	°C	>>	3,5	5,0	6,0
Inlet air	°C	»	22,0	22,0	22,0
Capacity	kW		12,9	9,4	5,6
Medium inlet temp.	°C	»	65	65	65
Medium outlet temp.	°C	>>	50	50	50
Glycol content	%	>>	0	0	0
Air volume flow	I/s		0,21	0,15	0,35
dpwater	kPa		2,9	1,6	0,6
Tube rows	gew		2R	2R	2R
Water circuits			5	5	5
dpair	Pa		71	44	25
Connections			3/4"	3/4"	3/4"
*) Supply: -14°C/90% r.F. and Exhaust: 22°C/40% r.F.					

Accessories	Art. Nr.			
Basic frame				
Flexible nozzle( 2 pieces)				
Magnehelic 0-250 Pa with holder				
Siphone				
Service switch KG 10 6p+2 HK (2 pieces)				
(The ordered accessories will be delivered separately)				

# **Quality components**




#### Modularly designed casing

The casing of the devices are assembled from sandwich modules of different sizes. They can be assembled without frames, so there are different options for construction based on modular principles. Sandwich modules are of different sizes made of galvanized steel sheet; which surrounds a rockwool or environmentally friendly polyurethane foam core, which results an especially stabile structure. Where regular maintenance work on units is needed, access doors with door hinge and key or latch tension lock can be set up and airtight sealing is ensured by mounting of difficult aging circumferential seals

#### **Frost damper**

Damper leaves are made from extruded aluminium, and a gummi profile is integrated at the edge. Perfect closing is provided by the gummi profile and by excentric design of damper axis. Damper frame is made of galvanized steel plate which is of thickness 1,1 mm. Damper is prepared to be connected to an engine.



#### Fans

We install fans into our devices, which are produced by Ziehl-Abegg or Comefri, their energy consume is very low, they operate silently and they are longevity.

### Plate heat exchanger

The frame our cross-flow heat exchanger with aluminum lamellas is of excellent quality and made of reinforced design aluminium profile. Thanks to the geometric design of the lamella the necessary airflow is granted to ensure the favorable heat transfer quality. The performance of the heat exchanger can be adjusted with the help of the bypass element and with a mixing damper. The condensate tray of the plate heat exchanger are made from aluminium.



# **Compact devices**

#### Delivery, accessories

In case of delivery designated as "r-1", devices are assemled in our factory but it can be disassembled again at the place of installation.

In case of delivery designated as "r-2", devices are transported as modules, which number is shown on the datasheet and thy are assembled by our customer at the construction site.

- The devices are equipped with 4 pieces DMS 6 pressure ports (filter monitoring) and 4 pieces cable bushing
- V-belt drive is set to maximum
- Other accessories are delivered separately packed. Standard fine filters can be installed into the devices as well
- CE Marking

Standard devices are equipped with safety door locks and with equalizer at the ventilator unit.

#### Service switch

2 pieces of service switches, Type: KG 10 p +2 HK, (6-pole; 2 auxiliary contacts, 1 piece / engine)



# DO 300 400 O MAGNEHELIC MAC-PETSTURE DO SPO. MAGNEHELIC MAC-PETSTURE DO SPO. MAGNEHELIC MAC-PETSTURE DO SPO. MAGNEHELIC MAGNEHELIC

#### Magnehelic 2000

Differential pressure gauge 0-250 Pa; 1 piece / device; with PVC hose, with MS 6 pressure ports installed on the machine.

#### Attention!

We deliver switch cabinet with \$300/1-C2 pressure difference switch and filter monitoring on customer request.

# The most important advantages of the machines at first glance:

## Hygenic

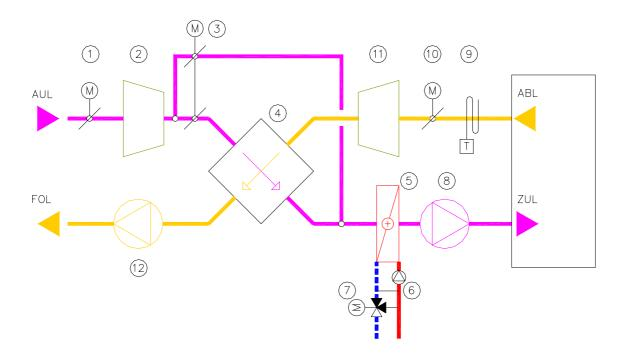
Thanks to the flat inner and outer surfaces and the maintenance doors the device can be cleaned easily and thoroughly

# Maintenance friendly

- motor tensioners
- adjustable belt pulleys with tensioner bushings
- large openings for maintenance
- filters can be replaced easily

# Conceptual schema

# Conceptual schema of supply / exhaust units with heat recovery



# Standard controlling

Key to symbols	
Outer air / Supplied air	Exhausted air/ Outgoing air
Damper actuator with actuator	9. Exhausted air sensor (optional)
2. Air filter	10. Damper with actuator
3. Bypass damper with actuator	11. Air filter
4. Cross-flow plate heat exchanger	12. Fan
5. Heating coil	
6. Pump	
7. 3-port valve with actuator	
8. Fan	

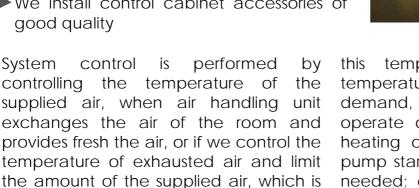
# **Compact machines - Automation components**

#### Standard cabinet control for air handling units

- ► Favorable price level
- ► Easy to operate
- ► All of the functions can be set easily and it is visualized on the control panel
- ▶ Compact sizes

room.

► We install control cabinet accessories of good quality



Temperature of the room is measured by using temperature sensors: they measure the temperature of the supplied air and exhausted air. The controller compares

used for heating and ventilation of the



temperature with the setpoint temperature. Based on the heat demand, the mixing damper starts to operate or based on the needs, the heating or cooling valve opens. Heat pump starts to operate when heating is needed; cooling pump is switched on when cooling is needed.

The casing of control cabinet is made of painted steel plate or steel plate without painting, but in this latter case casing is embedded into the air handling unit. Protection rating: IP55.

## **SIEMENS Automatisation system**

SIMATIC modular controllers

This universal control system has a menudriven keypad, which LCD-display visualizes every important data. These universal controllers are preprogrammed in the factory and they can be operated immediately.



SIMATIC modular controllers



LOGO! Logic module

# **Quality parts**





Smooth inside surfaces and large inspection / maintenance openings enable thorough cleaning.













- motor driven bearing
- pulleys with clamping chucks
- high-performance centrifugal impeller
- large inspection windows and lighting
- filter part with differential pressure monitoring system









We have since 2004 a certificate for the management system according to ISO 9001:2008 in the scope of planning and type of building technological annexes, planning, production and service of climate and ventilation equipment as well as clean room technological annexes.



# Delivery and assembling



# The air handling and air conditioning units are delivered in different variants:

Completely assembled units: from the smallest to the largest centers, provided the transport and local installation conditions permit this.

In induvidual modules of any length, according to the customers requirements. Assembled on the site.

Completely disassembled for assembly on the site. This variant is used in particular in the case of large plants and locations with small openings for bringing the unit into the plant.

#### References

LEGO Manufacturing Kft. Nyíregyháza DIEHL Aircabin Hungary Kft. Nyírbátor MERCEDES BENZ Manufacturing Kft. Kecskemét **GE Hungary Nyrt. Budapest** SOUTH BUDA BUSINESS PARK Irodaház, Budapest KIKA Áruház Debrecen és Kassa **GETRAG FORD Kechnec SCHELLING Kechnec** FLEXTRONICS Nyíregyháza, Sárvár, Brno, Zalaegerszeg, Zalalövő ROBERT BOSCH Elektronika Kft Hatvan SIEMENS Gönyü **INFOPARK Budapest ÁRPÁD CENTER Budapest CITY GATE IRODAHÁZ Budapest DOTE Debrecen HUMAN Gödöllő HIETE Budapest** 

You may download the full referenclist from our web-seite www.radel-hahn.hu.





# radel & hahn zrt

H-4028 Debrecen, Kassai út 92.

Telefon: 0036 52448441 Fax: 0036 52415258

E-mail: info@radel-hahn.hu Web-site: www.radel-hahn.hu